

### **UVic CES Faculty Report for Courses Offered in SC (201705)**

**UVic Course Experience Survey - Summer 2017** 

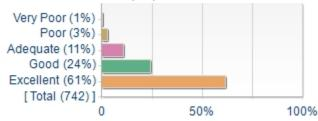
Project Audience 1731 Responses Received 631 Response Ratio 36%

Creation Date Wed, Sep 20, 2017



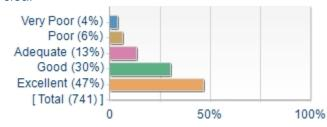
### I Instructor's Teaching - Students' Ratings on the Following Statements:

1. The instructor was prepared for course sessions 2. The instructor's explanations of concepts were



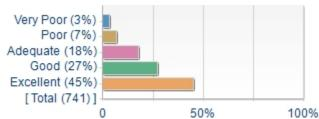
Statistics	Value
Response Count	742
Mean	4.44
Median	5.00
Standard Deviation	0.83

The instructor's explanations of concepts were clear



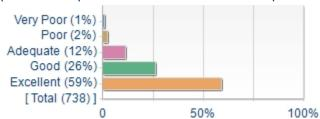
Statistics	Value
Response Count	741
Mean	4.10
Median	4.00
Standard Deviation	1.08

3. The instructor motivated you to learn in this course



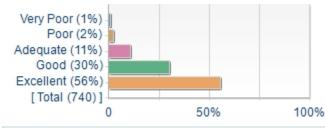
Statistics	Value
Response Count	741
Mean	4.03
Median	4.00
Standard Deviation	1.10

4. The instructor was available to answer your questions or provide extra assistance as required



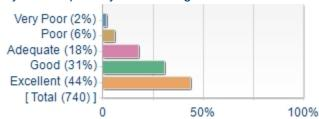
Statistics	Value
Response Count	738
Mean	4.41
Median	5.00
Standard Deviation	0.83

5. The instructor ensured that your assignments and tests were returned within a reasonable time



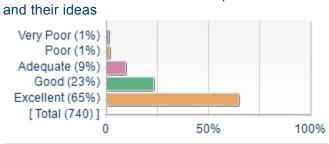
Statistics	Value
Response Count	740
Mean	4.38
Median	5.00
Standard Deviation	0.83

6. The instructor was helpful in providing feedback to you to improve your learning in this course

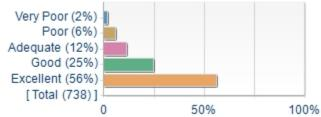


Statistics	Value
Response Count	740
Mean	4.08
Median	4.00
Standard Deviation	1.01

7. The instructor demonstrated respect for students 8. Overall, the instructor was effective in this course



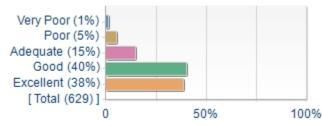
Statistics	Value
Response Count	740
Mean	4.49
Median	5.00
Standard Deviation	0.82



Statistics	Value
Response Count	738
Mean	4.27
Median	5.00
Standard Deviation	1.00

### Il Course Design - Students' Ratings on the Following Statements:

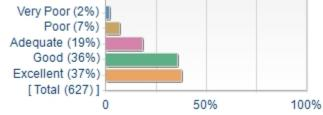
1. The course structure, goals and requirements were clear



Statistics	Value
Response Count	629
Mean	4.09
Median	4.00
Standard Deviation	0.93

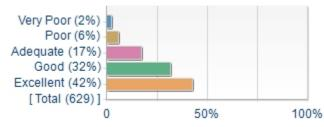
content (e.g. handouts, posted material, lab manuals) were clear

2. The materials provided for learning the course



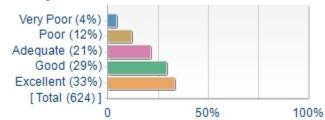
Statistics	Value
Response Count	627
Mean	4.00
Median	4.00
Standard Deviation	0.99

3. The assigned work helped your understanding of 4. The course provided opportunities for you to the course content become engaged with the course material, for



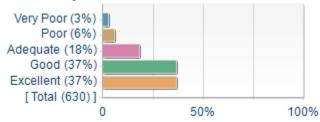
Statistics	Value
Response Count	629
Mean	4.06
Median	4.00
Standard Deviation	1.03

4. The course provided opportunities for you to become engaged with the course material, for example through class discussions, group work, student presentations, on-line chat, or experiential learning



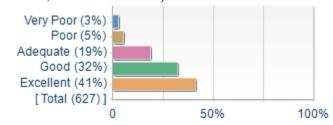
Statistics	Value
Response Count	624
Mean	3.76
Median	4.00
Standard Deviation	1.16

## 5. The methods of assessment used to evaluate your learning in the course were fair



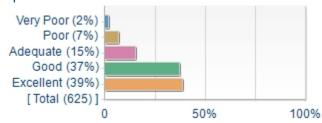
Statistics	Value
Response Count	630
Mean	3.99
Median	4.00
Standard Deviation	1.02

# 6. The course provided relevant skills and information (e.g. to other courses, your future career, or other contexts)



Statistics	Value
Response Count	627
Mean	4.04
Median	4.00
Standard Deviation	1.03

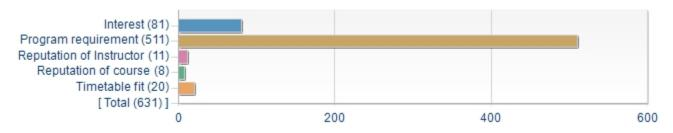
### 7. Overall, the course offered an effective learning experience



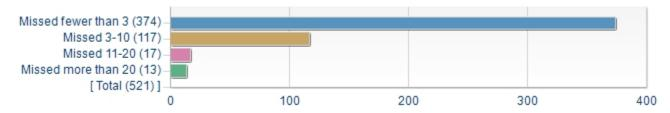
Statistics	Value
Response Count	625
Mean	4.03
Median	4.00
Standard Deviation	1.00

#### **III Statements About The Students:**

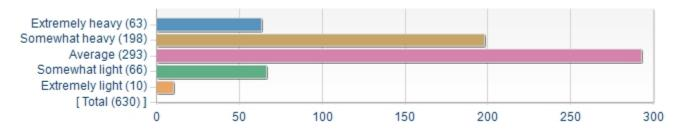
#### My primary reason for taking the course.



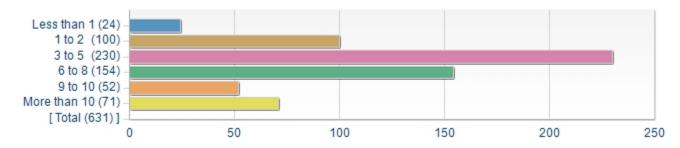
#### The approximate number of classes or labs that I did not attend



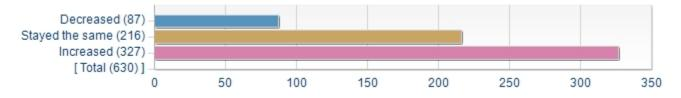
#### Relative to other courses I have taken at UVic, the workload in this course was



# The approximate number of hours per week I spent studying for this course outside of class time:

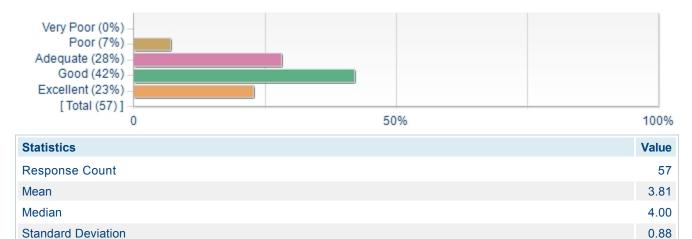


#### As a result of my experience in this course, my interest in the material:

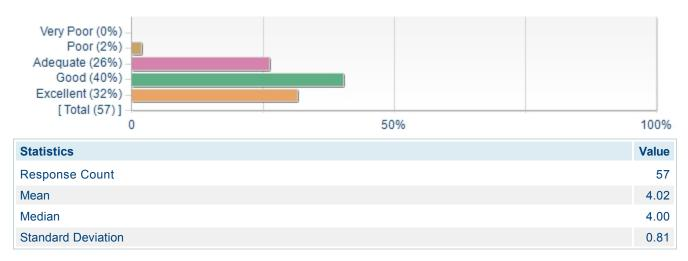


#### **IV Additional Statments:**

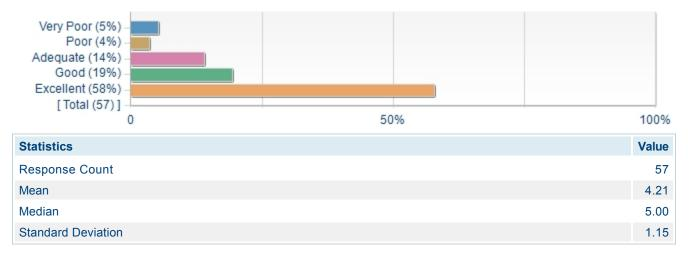
The way the assignments were weighted (as a proportion of the final grad) was fair and logical.



#### The workload was manageable and spread evenly throughout the length of the course.

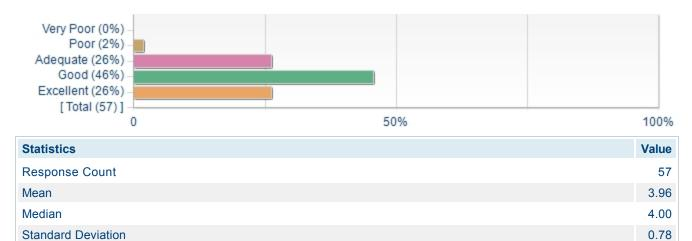


#### The instructor spoke in a clear and concise manner.

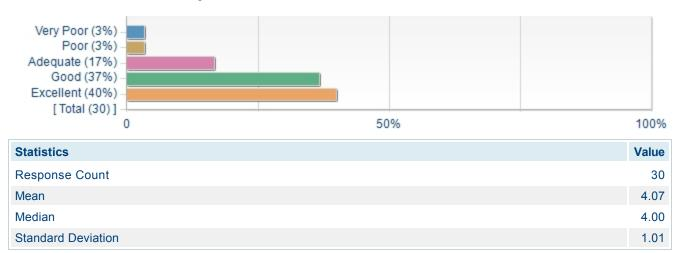


0.88

#### The course provided a balanced and thorough examination of the subject.



# Please answer only if you are evaluating a seminar: The instructor adequately guided the discussion so that objectives were met within each class.



#### My Instructor gave time in class to complete this survey.

Options	Count	Percentage
Yes	353	50%
No	307	43%
Does not apply (online course, field course, etc.)	52	7%